



Competency-Based Education Spring Webinar

March 28, 2022

Hosted by ICCB & EdSystems



WELCOME!

Whitney Thompson
Illinois Community College Board

Jonathan Furr
Heather Penczak
Ginger Reynolds
Education Systems Center
at Northern Illinois University



Background & New Initiative - ICCB
Plans & Progress - Parkland and Rend Lake
Regulatory Policy Analysis - EdSystems
CBE Welding - Lewis and Clark
GPEAK - Illinois Central
Feedback & Next Steps - EdSystems

Optional Extension (12:30-1:00p)

Today's Agenda





Mindsets and Engagement

- → Be Curious!
- → Ask Questions!
- → Share What You Know!



Whitney Thompson Illinois Community College Board

Background New Initiative



Why Competency-Based Education?

Competency-Based Education focuses on **learning** (and the application of that learning) rather than **time** spent in the classroom (CAEL, C-BEN, 2021).

CBE is learner-centered.

CBE is flexible.

CBE is a strategy for advancing educational equity.

CBE is labor market-aligned.



ICCB CBE Initiative

Initiative is designed to support competency-based education program development in the community college system for high-demand sectors: Using an equity-guided, community of practice approach, the goal of this grant is to:

- a) build capacity in planning and program development,
- b) build institutional support, engagement, and knowledge, and
- c) ultimately, guide and support the institution in transitioning to implementation of a competency-based education program.

Grantees: Parkland College and Rend Lake College (Focus: Industrial Technology, Welding)

Partners: NIU EdSystems, C-BEN, Lewis and Clark Community College



Additional Resources

ICCB CBE Google Drive: https://drive.google.com/drive/folders/1Xs0tt-ZB6SO6kPv9RpqzpoTlX2c3WwOw?usp=sharing

Recordings to Fall CBE 101 Forum:

Intro and CBE 101: https://www.youtube.com/watch?v=rEB3kVMcM E

AIR Community College Landscapes: https://www.youtube.com/watch?v=y2nZ Y3AJQM

Local Implementation Journey (Sinclair Community College): https://www.youtube.com/watch?v=nsxIVSwTFqk



Nancy Sutton Parkland College

Plans & Progress



CBE for Manufacturing

The U.S. Bureau of Labor Statistics indicates that the Champaign Metropolitan Statistical Area is home to over 7,000 manufacturing jobs. Additionally, the broader region including Bloomington, Danville, and Decatur is home to 26,000 manufacturing jobs.

In the past year, "Emsi: Labor Market Analytics", identified over 1,700 unique job postings for Manufacturing within Parkland's district. This includes jobs requiring CNC or machining skills, robotics or automation skills, or equipment maintenance skills.



Manufacturing Areas of Study

Certificates

Computer Aided Drafting (CAD) – 17 credit hours Mechanical Design CAD – 33 to 34 credit hours Industrial Maintenance Technology – 37 credit hours Industrial Machining – 17 credit hours **Machinery Maintenance – 18 credit hours** Industrial Welding – 16 credit hours Electronic Controls – 30 credit hours Electronic Power – 31 credit hours

Degree Programs

Industrial Technology AAS – 70 to 72 credit hours

with choice of concentrations in:

- Machine Tools CNC programming
- Industrial Maintenance/Automation
- ·Welding

Electronic Control Systems Technology AAS – 60 credit hours



Goals of the Program and Employers

Strengthening Pipeline for High School students – Program of Study model provides sequences of coursework from dual credit in high school through internships, entry level employment and degree completion; demonstrating to parents and students that manufacturing is a viable career and there is a way to balance entry level work with continuing education

Increasing Skills and Encouraging Credential Completion among Incumbent Workers – Flexible training format with customized credit and non-credit training that allows prior learning assessment, focus on specific competencies, variable length of training determined by individual competency needs

Increasing opportunities for diverse populations – using flexible scheduling and prior learning credits to overcome current barriers created by work or family schedules



Components of the Program

- Open Lab allows students to choose times for lab assignments that accommodate life schedules
- Integration of online learning with in-person labs; a flipped classroom
- •Competency-based modules allow students to accelerate through processes with which they have demonstrated skills reducing cost and focusing on acquiring mastery in less familiar areas
- Open Entry Open Exit format allows transition through modules as competencies are met
- •Continuing apprenticeships through the Industry Consortium for Advanced Technical Training (ICATT), a leading Midwest apprenticeship program that meets local industry demand for skilled employees in high-tech manufacturing.



Steps to Implementation

- •Site visits and meetings between faculty and employers to establish needed competencies
- Clarification of Prior Learning Assessment Processes
- Integration of Non-Credit and Credit offerings in Manufacturing
- •Faculty modification of existing curriculum to create stackable modules focused on separate competencies
- Development of Marketing and Recruitment Plan
- Collaboration with Advising Services to support students
- •Planning with Admissions and Financial Aid Offices to provide seamless support for students
- •Integrate with Foundation for development of possible scholarships or employer sponsorship for students
- •Presentation of program to District High Schools, Industry Partners, Workforce Development and Economic Stakeholders



Lori Ragland Rend Lake College

Plans & Progress





CBE in Welding

REND LAKE COLLEGE

Need for CBE Welding Program

- Assist with Student Barriers
- Better Serve Underrepresented Students
- Improve Equitable Outcomes
- Fulfill Employer Needs
- Reduce Workforce Gap




Theory of Change Statement

Meet industry needs by generating a talent pipeline through expedited training determined by prior learning assessment and transparency of specific skills and competencies mastered according to employer guidelines and standards. The goal is enhanced entry and exit points, flexible scheduling, less time and cost to completion, and high-touch student success strategies.

Action Plan

- Professional Development
- Develop CBE Welding Program
- Badging System
- Plan Coaching & Support System
- Market & Recruit for Program
- Program Assessment
- Plan for Expansion



Lori Ragland Vice President of Instruction & Student Affairs

<u>ragland@rlc.edu</u> (618) 437-5321, x1200



Legal and Regulatory Considerations for Community College Innovation

Jonathan Furr March 28, 2022



Framing and Caveats

Presenting information for discussion, but many of you are far greater experts than me!

Please share your knowledge and practical experience to identify issues that need further clarification and guidance

This stuff is complicated, and we're here to help.

If you are untangling these concepts at your institution, let us know if we can work with you and ICCB to determine how you can effectively meet your innovation goals within regulatory parameters







Related Concepts We'll Unpack

- Prior Learning Assessment
- Distance Education
- Competency-Based Education
 - Maintaining the credit hour structure
 - Direct assessment





Related Concepts We'll Unpack



- Prior Learning Assessment
- Distance Education
- Competency-Based Education
 - Maintaining the credit hour structure
 - Direct assessment





Prior Learning Definitions

Prior Learning

Learning obtained outside of the institution that has not been officially awarded as academic credit

 Experiential, personal, professional, high school (non-dual credit/enrollment), workforce training, military

Prior Learning Validation

Institutional process that evaluates and recognizes prior learning and awards the appropriate level of academic credits based on established institutional standards



Prior Learning Validation Methods

A. Standardized tests

- College-Level Examination Program (CLEP)
- AP / IB

B. College examinations

- Equivalent to a comprehensive final exam
- Evaluation by dean / designated expert

C. Published guides

- American Council on Education (ACE)
- CREDIT review to provide college credit recommendations Other nationally recognized organizations

D. Portfolios



Prior Learning: Title IV and ICCB

Prior Learning Assessment not eligible for federal financial aid under Title IV of HEA

Only applies to acquisition of new learning, not transcription of prior learning

ICCB Requirements (1501.311)

- 15 credit hours toward a degree must be completed at the college prior to awarding credit for prior learning to degree seeking students
- 25% of the required credits for a certificate must be completed at the college prior to awarding credit for prior learning to certificate seeking students
- Colleges can only charge for the cost of the prior learning assessment and not for the amount of credit awarded
 - 50% of credit hour cost? Varies greatly...



Questions To Consider

- Are your institution's prior learning systems focused solely on the traditional student pipeline (AP, articulated credit)?
- Or, do you have systems that would benefit adult learners seeking to upskill?
 - Industry credentials
 - Military / workplace learning
 - Workforce training programs





Related Concepts We'll Unpack

Prior Learning Assessment



- Distance Education
- Competency-Based Education
 - Maintaining the credit hour structure
 - Direct assessment



General Contact and Credit Hour Requirements

ICCB Administrative Rules (1501.309) establish minimum contact hour guidelines

- Lecture Courses: One semester credit hour for each 15 classroom contact hours; assumes 2 hours of outside study for each classroom contact hour
- Lab courses: One semester credit hour for each 30 45 classroom contact hours; assumes one hour of outside study for each classroom contact hour

ICCB Administrative Rules (1501.301) further defines instructional time

 Contact hour means instructional time based on a 50-60 minute clock hour of instructional activity that may include classroom, online, laboratory, clinical or work-based instruction, or any combo



Distance Education: Title IV HEA Regs

- No longer required to be synchronous to earn "clock hours" under Title IV regs
- A clock hour in distance education includes 50-60 minutes of attendance in:
 - **A.** A synchronous or asynchronous class, lecture, or recitation where there is opportunity for **direct interaction** between the instructor and students; **or**
 - **B.** An asynchronous learning activity involving **academic engagement** in which the student interacts with technology that can **monitor and document the amount of time** that the student participates in the activity.

Academic Engagement:

- i. Attending a synchronous class where there is an opportunity for interaction between instructor and students
- ii. Submitting an academic assignment
- iii. Taking an assessment or exam
- iv. Participating in an interactive tutorial, webinar, or other interactive computer-assisted instruction
- v. Participating in a study group, group project, or an online discussion assigned by the institution
- vi. Interacting with an instructor about academic matters



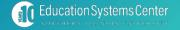


Title IV HEA Regs: Substantive Interaction

- Over the course/competency, must demonstrate "regular and substantive interaction"
 - Some, but not all, clock hours
- Substantive interaction: Engaging students in teaching, learning, and assessment; includes at least two of:
 - i. Direct instruction
 - ii. Assessing or providing feedback on a student's coursework
 - iii. Providing information or responding to questions
 - iv. Facilitating a group discussion
 - Other instructional activities approved by the accrediting agency
- Department does not expect the institution to document the exact amount of time spent on substantive interaction (Fed. Reg. 5475) ucation Syst

Distance Education: Questions to Consider

- As we emerge from COVID (fingers crossed), what distance education practices should your institution maintain and expand to better support different types of learners?
- How can technology be leveraged to take advantage of the new regulatory flexibility for "clock hour" and "substantive interaction"?





Related Concepts We'll Unpack

- Prior Learning Assessment
- Distance Education



- Competency-Based Education
 - Maintaining the credit hour structure
 - Direct assessment





Competency-Based Education (CBE) Core Tenets

 Expectations of learning are held constant, but time is variable

Flexibility; self-paced





CBE: Maintaining the Credit Hour

- Integrate the flexibility previously discussed for distance education
- May allow students to accelerate, but still likely need to complete the competencies during a semester structure:
 - Satisfactory Academic Progress: can be based on credits attempted or time
 - ICCB and Clearinghouse reporting Area for further exploration – systems needed to extend beyond the semester for students needing more time





CBE: Direct Assessment

Direct Assessment Program: A program that, in lieu of credit or clock hours as the measure of student learning, utilizes direct assessment of student learning, or recognizes the direct assessment of student learning by others

- What's different than other CBE models?
 - Must have methodology to reasonably equate to credit hours, but not required to have the same time equivalency
- Programs can be partially direct assessment; partially credit hour-based
- Cannot use federal financial aid for Prior Learning in a Direct Assessment Program:
 - Only applies to acquisition of new learning
 - But, is it earned exclusively on the basis of prior learning?





Direct Assessment Approval Process

 Department of Ed: Must obtain approval when the institution offers a direct assessment program for the first time at each level of offering (bachelor's, associate, certificate, etc.)

ICCB: Nothing established yet





Proposed California Direct Assessment Regulations



CA: Regular and Substantive Interaction in Direct Assessment

May occur through, but is not limited to:

- i. Participation in regularly scheduled learning sessions
- ii. Provision of and participation in interactive tutorials and computer-assisted instruction
- iii. Provision of opportunities for content-specific dialogue with and between students
- iv. Substantive faculty feedback on formative and summative assessments
- v. Participation in instructor-led study groups
- vi. Consultation with the instructor to discuss academic course content
- vii. Participation in instructor-facilitated online discussions about substantive academic matters
- viii. Other faculty-facilitated educational activities



CA: Grading System for Direct Assessment Competency Modules

- Required grading system:
 - M: Mastery obtaining a minimum 80% on the summative assessment
 - M+: Mastery with Distinction obtaining a minimum 90% on the summative assessment
- Additional non-evaluative symbols:
 - PW: Progress Withdrawal demonstration of mastery not met after maximum summative assessment attempts (max of 3 attempts under regs)
- Grade equivalency:
 - "M" translated to "B" / 3.0
 - "M+" translated to "A" / 4.0
- College must maintain dual transcripts



Closing Questions to Consider

- Do you have courses/programs that have been offered as distance education, which can be converted to CBE to support learners?
- Where might a direct assessment model help you to achieve your goals?
 - Apprenticeships
 - Dual Credit
 - Other CTE
- How can the concepts of prior learning, distance education, CBE, and direct assessment be weaved together to achieve your innovation goals?
- What other information and analysis can we provide to support your innovation goals?



Travis Jumper Lewis & Clark Community College

CBE Welding



- Seventeen classes in program specific welding technology courses
- Six general education classes
- Offer eleven of the program completion options utilizing CBE
 - Associates of Applied Science (AAS)
 - Certificate of Proficiency (CP)
 - Ten Certificates of Completion (CC)



- General Education Classes Offering CBE Modality:
 - ENGL 131: First-Year English I (3 Credits)
 - LITT 234: Multicultural American Lit (3 Credits)
 - SPCH 131: Public Speaking (3 Credits)
 - HIST 232: Am. Nation: 1877 to Present (3 Credits)
 - MATH 122: Technology-Integrated Math (4 Credits)
 - PHSC 131: Physical Geography (4 Credits)



- Example of General Education class competency breakdown:
 - Each Competency has an assessment allowing for the student to show mastery
 - The assessment can be completed when student feels confident
 - Successful completion allows the next competency to become available

Credits	Course	Subsections	Cr. Hr./Comp	Competency	Mode of Instruction	Prerequiste
3	131	First Year English I				
9		Α	0.5	Fundamentals: Illustrate a firm knowledge of the basics of writing and editing	Online	grade of C or better in ENGL 125
		В	0.5	Summary & Analysis: Read and respond showing an ability to analyze critically	Online	131 A
		C	1	Essay development: Write and edit essays using a variety of approaches to writing	Online	131 B
		D	1	Research skills: Complete a research paper that adds a research component to writing	Online	131 C



- Class offerings
 - Lecture Only
 - Introduction to Welding Industry (3 Cr. Hr.)
 - Metallurgy (2 Cr. Hr.)
 - Print Reading (2 Cr. Hr.)
 - CWI Prep (3 Cr. Hr.)
 - Internship (1 Cr. Hr.)



- Example of welding lecture class competency breakdown:
 - Each Competency has an assessment allowing for the student to show mastery
 - The assessment can be completed when student feels confident
 - Successful completion allows the next competency to become available

Credits	Course	Sub Section	Cr Hr. Comp	Competency	Mode of Instruction	Prerequisites
3	131	Introduction to Welding Technology				
		A	0.75	Unit 1 - Chapters 1, 2, 3, 4, 27, 28, 29	Lecture / Online	None
		В	0.75	Unit 2 - Chapters 5,6,7,8,9	Lecture / Online	131 A
		C	0.75	Unit 3 - Chapters 10, 11, 12, 13, 14	Lecture / Online	131 B
		D	0.75	Unit 4 - Chapters 30, 31	Lecture / Online	131 C

- Class offerings
 - Lecture/Lab Combination
 - SMAW (Plate) (9 Cr. Hr.)
 - GMAW (Plate) (5 Cr. Hr.)
 - GTAW (Plate) (6 Cr. Hr.)
 - FCAW (Plate) (4 Cr. Hr.)



- Class offerings
 - Lecture/Lab Combination
 - Oxyfuel Cutting/Welding (3 Cr. Hr.)
 - Pipe Welding (6 Cr. Hr.)
 - Non-ferrous Welding (6 Cr. Hr.)
 - Fabrication and Layout (3 Cr. Hr.)
 - Testing and Inspection (3 Cr. Hr.)



- Example of welding lecture/lab class competency breakdown:
 - Each Competency has an assessment allowing for the student to show mastery
 - The assessment can be completed when student feels confident
 - Successful completion allows the student to progress to next competency

3 194		4 SMAW I					
		A	0.5	Flat Position All Five Joints - 6010	Hands-on	None	
		В	0.5	Horizontal Position All Five Joints - 6010	Hands-on	194 A	
		C	0.5	Vertical Position All Five Joints - 6010	Hands-on	194 B	
		D	0.5	Overhead Position All Five Joints - 6010	Hands-on	194 C	
		E	1	X Plate - 6010	Hands-on	194 D	
3	195	SMAW II					
		A	0.5	Flat Position All Five Joints - 7018	Hands-on	194 E	
		В	0.5	Horizontal Position All Five Joints - 7018	Hands-on	195 A	
		C	0.5	Vertical Position All Five Joints - 7018	Hands-on	195 B	
		D	0.5	Overhead Position All Five Joints - 7018	Hands-on	195 C	
		E	1	X Plate - 7018	Hands-on	195 D	
3	196	SMAW III					
		A	0.375	1/2 V Groove Plate Flat	Hands-on	195 E	
		В	0.375	1/2 V Groove Plate Horizontal	Hands-on	196 A	
		C	0.375	1/2 V Groove Plate Vertical	Hands-on	196 B	
		D	0.375	1/2 V Groove Plate Overhead	Hands-on	196 C	
		E	0.375	3/4 V Groove Plate Flat	Hands-on	196 D	
		F	0.375	3/4 V Groove Plate Horizontal	Hands-on	196 E	
		G	0.375	3/4 V Groove Plate Vertical	Hands-on	196 F	
		Н	0.375	3/4 V Groove Plate Overhead	Hands-on	196 G	



- Rubric for Hands-on Competencies:
 - Need to develop and have available for students how their performance competencies will be graded.





- Keeping track of students' time
 - Students are allowed to access the lab space for practice and testing when their schedule allows
 - Must have lab space available, can not cause traditional students to lose access to lab space
 - Must have instructor available in the lab to monitor, assist, and assess competencies
 - Because multiple instructors can be observing, we utilize time cards to monitor student time in the lab





Who is needed to make the program work seamlessly



Instructors

- Instructors in the content program
 - Ensure they understand students will come and go throughout the time they are instructing traditional classes
 - Ensure they understand they will need to assist and assess the CBE students
 - Ensure they are comfortable with all aspects of your program
- Advisory board of the content program
 - Keep them members apprised of changes in curriculum
- Instructors in the general education courses
 - Help them to understand the change in teaching modality
 - I suggest working with those instructors to find a time they are available for welding students in the welding classroom for questions or one-on-one help



- Support Services
 - Advisors in enrollment
 - Work with the advisors to understand the options for enrollment times
 - Work with the advisors to understand the structure for completion of the courses competencies
 - Work with the advisors to understand the meeting time requirements
 - Work with the advisors to understand the order of courses (introduction advanced courses)
 - Advisors in finical aid
 - Work with advisors to ensure the students loans, grants, and scholarships are utilized properly



Administrators

- Dean(s) of the content program and general education instructors
 - Work with the deans to make sure they understand the advantages of CBE for student success
 - Work with them to determine the most efficient use of instructors time
- Academic Affairs Administrators
 - Ensure the Academic Affairs Administrator is up to date on the research behind CBE modality
- President of the College
 - Ensure the President understands the advantages for companies to send their employees for further training
- Board Members of the College
 - Ensure the board members are able to respond to questions from the general public about the program(s)



Other considerations

Tall hurdles to clear



Other considerations

- Faculty Load
 - Work with administrators to identify how faculty load will be assessed when there are multiple enrollment windows
 - Work with administrators to determine if the CBE section be a stand alone class or will the CBE students be cross listed with traditional classes
 - Work with administrators if pay will be assessed pro rated by student or will all CBE be listed in one class until the class size limit is reached
- National Student Clearinghouse
 - Ensure you are able to confer degrees at times outside just at the end of the semester
 - If students complete quicker than the standard semester make sure certificates and degrees can be awarded



Other considerations

- HLC Application
 - Need to complete Financial Data Worksheet and illustrate institutions financial ability to provide capital investment
 - Need to explain the advantages / how the CBE is different than the traditional
 - Describe the faculty members role for each class/program
 - Describe how communication will occur between faculty and students
 - Describe how competencies will be assessed in context of the class



Questions, Comments or Concerns

Thank You,

Travis Jumper, M.S.Ed.,

CWI 14100661

Associate Professor / Coordinator Welding Technology

Lewis & Clark Community College

5800 Godfrey Rd

WW 104

Godfrey Illinois 62035-2466

tjumper@lc.edu

(618) 468-4931 (Office)



Welcome – Developing Essential Employability Competencies



Marcia Bolden, Workforce Readiness Instructor, Illinois Central College



Dawn Koeltzow, Workforce Equity Project Director, Illinois Central College





Workforce Equity Initiative:

Providing high-skill, high-wage outcomes for underrepresented individuals living in poverty.







WEI Participating Community Colleges

Visit IllinoisWEI.org to Learn More

- College of Lake County
- Heartland Community College
- Illinois Central College
- Joliet Junior College
- Kaskaskia College
- Kennedy King College
- Lincoln Land Community College
- Malcolm X College
- Oakton Community College

- Olive-Harvey College
- Parkland College
- Prairie State College
- Richard J. Daley College
- Richland Community College
- Rock Valley College
- South Suburban College
- Southwestern Illinois College
- Triton College
- Wilbur Wright College









Regional Workforce Alliance: Priority Essential Skills















Over **85 Community Members** from the region including individuals from local businesses, labor unions, nonprofit organizations, and educational partners





GPEAK: Regional Essential Skills System

GPEAK MEASURES an individual's demonstration of essential skills and knowledge needed for meaningful employment, while encouraging participants to reflect on their growth and development of essential skills.

GPEAK VALIDATES and communicates this information in a manner recognized by employers and education and training institutions across the greater Peoria region.

GPEAK SERVES our community with a free and open platform for students, employees, and organizations in the region.







Technical and Essential Employability Competencies

At the foundation of GPEAK are:

- CCPE Recommended Technical and Essential Employability Competencies (2019) and
- Performance Indicators designed by our regional employers (2020)



Recommended Technical and Essential Employability Competencies

For College and Career Pathway Endorsements

April 2020





Working with Others

Teamwork & Conflict Resolution	Adaptability & Flexibility	Cultural Competence	Communication (Verbal, Written, Digital)
Establishes a high degree of trust, confidentiality, and credibility with others to develop shared purpose	Embraces new ideas and approaches when opportunity arises	Exhibits understanding of workplace ethics by treating others with confidentiality, respect and dignity	Builds understanding through active listening, asking questions, focusing on context, and acknowledging others' points of view
Encourages others' contribution of ideas, opinions, and perspectives through thoughtful and positive interactions	Seeks opportunities to improve processes and accomplish goals	Demonstrates commitment to understanding and recognizing social and cultural differences	Writes in a manner so that others understand
Coordinates with others to achieve identified outcomes and objectives	Effectively changes plans, goals, actions and priorities to deal with changing situations	Leverages differences in abilities, aspirations, and interests to improve work quality	Speaks in a manner so others understand
De-escalates difficult situations constructively and positively	Reflects on and modifies own work behaviors based on feedback	Works effectively in teams across multitude of abilities, cultures, and backgrounds (social, cultural, racial, gender, education, etc.)	Selects and uses proper digital tools
Is committed to solving problems/findings resolutions	Asks questions in the face of ambiguity to gain clarity and identify next steps	Fosters the values of diversity and inclusion by working with team members to reach mutual goals	Adjusts word choice, tone, and time based on audience, purpose of communication, and context

The Thought Process

Problem Solving	Decision Making	Critical Thinking
Defines the problem by assessing the situation and considering one's role within the problem and multiple potential causes.	Defines the goal, purpose, key issues and desired outcome of making a decision.	Reviews, summarizes, and interprets existing information
Organizes information and consults several different sources to understand all aspects of the problem as defined.	Identifies the individuals and resources involved in the decision-making process.	Makes comparisons across content areas and identifies inconsistent or missing information
Identifies and communicates multiple options for solutions.	Organizes information and identifies multiple potential solutions and communicates the consequences, pros, and cons of each solution.	Seeks opportunities to learn new information
Evaluates advantages and disadvantages associated with each potential solution.	Selects and implements the most effective decision to achieve desired outcomes.	Analyzes new and old information collectively in order to draw conclusions, solve problems, or form a hypothesis.
Selects and implements the best solution to the problem based on evaluation of advantages and disadvantages.	Monitors and collects feedback after decision is made.	Communicates conclusions and new ideas to appropriate individuals and team members.

Self-Regulation

Initiative & Self-Drive	Reliability & Accountability	Planning & Organizing
Develops a clear career goal and plan to achieve it	Participates fully in task or project from initiation to completion	Establishes work priorities
Shows increasing effort and improved outcomes over a period of time	Follows written and verbal directions	Follows prioritized work schedule
Reflects on effort given and its impact on outcomes	Remains calm and self-controlled under stressful situations	Identifies and seeks resources needed to complete a project/task
Builds and maintains a professional portfolio of experiences, credentials, certificates, and types of work	Is engaged and consistent in attendance	Works to establish and adhere to appropriate timelines
Demonstrates self-awareness about their own career preparedness and needed areas of growth	Acts responsibly with the interests of the larger team in mind	Reflects upon goals and evaluates processes and people involved to improve in the future

GPEAK Resources

- Flexible, Free, and Open Use Resources:
- □ Reflective Learning Curricular Materials
- □ Simplified Training Guides for Employers
- ☐ GPEAK Assessments in Qualtrics
- Full Platform in Illinois workNet (assessments, e-portfolios, site validation, career development tools, and more)
- □ Badgr Digital Badges & Certificates
- Community of Practice to Develop Facilitators/Instructors

Organizations interested in learning more, can contact us at icc.edu/GPEAK or email GPEAK@icc.edu.







Digital Badges and Certification

























GPEAK ASSESSMENT

GPEAK Site: Cohort 1

Site Validator: Julie Howar Email: julie.howar@icc.edu
Participant: ER Delcomyn Email: edelcomyn@gmail.com

STEP 1 - ADD MENTOR &

STEP 2 - SEND PRE-ASSESSMENT TO PARTICIPANT & VIEW RESULTS &

STEP 3 - SEND POST-ASSESSMENT TO PARTICIPANT & VIEW RESULTS &

STEP 4 VIEW OR RESEND FINAL ASSESSMENT TO MENTOR &

STEP 5 - VALIDATE DATA AND ISSUE DIGITAL BADGE(S) &



Earned by Demonstrating



Earned by Leading

No Assessment
No Assessment
No Assessment
No Assessment
<u>View Assessment</u>

CULTURAL COMPETENCE

Skill	Selection
Exhibits understanding of workplace ethics by treating others with confidentiality, respect and dignity	Learning - I understand but cannot perform independently
Demonstrates commitment to understanding and recognizing social and cultural differences	Leading - I can perform beyond expectations and coach others
Leverages differences in abilities, aspirations, and interests to improve work quality	Demonstrating - I can perform independently with minimal guidance
Works effectively in teams across multitude of abilities, cultures, and backgrounds (social, cultural, racial, gender, education, etc.)	Leading - I can perform beyond expectations and coach others
Fosters the values of diversity and inclusion by coordinating work with team members to reach mutual goals	Leading - I can perform beyond expectations and coach others

Comments: [Left Blank]

CLU

Key Performance Indicators	Pre-Assessment Results	Post-Assessment Results	Mentor Final Assessment
Participates fully in task or project from initiation to completion	Learning - Participant understands but	Leading - Participant can perform	Leading - Participant can perform
	cannot perform independently	beyond expectations and coach others	beyond expectations and coach others
Follows written and verbal directions	Learning - Participant understands but	Leading - Participant can perform	Leading - Participant can perform
	cannot perform independently	beyond expectations and coach others	beyond expectations and coach others
Remains calm and self-controlled under stressful situations	Learning - Participant understands but	Leading - Participant can perform	Leading - Participant can perform
	cannot perform independently	beyond expectations and coach others	beyond expectations and coach others
Is engaged and consistent in attendance	Learning - Participant understands but	Leading - Participant can perform	Leading - Participant can perform
	cannot perform independently	beyond expectations and coach others	beyond expectations and coach others
Acts responsibly with the interests of the larger team in mind	Learning - Participant understands but	Leading - Participant can perform	Leading - Participant can perform
	cannot perform independently	beyond expectations and coach others	beyond expectations and coach others

Comments (Post-Assessment): [Left Blank]

Comments (Mentor): [Left Blank]

SAMPLES

44

File Name	Description	Uploaded By	Uploaded Date	
DRS Hiring Event October 2021.pdf		gpeeky	11/17/2021 10:36:18 AM	

Final Assessment for Decision Making

The evidence listed above supports the following skill level: Leading Level Badge

Mentor Badge Recommendation: Yes - Recommend Issuing a Digital Badge.

Final Validation Selection

Does not meet standards based on the current information





Greater Peoria Essential Abilities and Knowledge



badgr

Greater Peoria Essential Abilities and Knowledge



Over 85 community members collaborated on this project to develop a regional approach for assessing and validating essential skills needed in the workplace. Employers, community-based organizations, and educational partners in the region can become a GPEAK site and host the certification system.

11 141 BADGES **AWARDS**

GPEAK Site – Workforce Readiness Class

"This initiative focuses on developing our area's workforce by providing participants with a credential and a living wage." We remove barriers and create paths to self sufficiency."







Benefits of Focusing on Essential Skills

- ☐ Training that is needed for the workplace
- ☐ Trends and transformative technology
- ☐ Creating digital literacy











In-demand Skills for High Potential Careers

TRANSPORTATION HEALTH CAREERS MANUFACTURING

REPAIR CONSTRUCTION COMPUTER SERVICES









Art of Facilitation

- ☐ What works?
- Are students receptive?
- ☐ Creating trust
- Encouraging dialogue

THE ROLE OF A FACILITATOR









Lessons/Activities

- Journal
- Case studies
- Assignments
- ☐ Reflection prompts
- Other educational supplements

Case Study - Adaptability and Flexibility

Steve has been working for the local TV news station, WXYZ, for the past three months. He started out as an assistant to the social media manager and has recently been promoted to production assistant. His roles include editing footage for the nightly news, setting up cameras and mics, turning on monitors and teleprompters, handing out production agendas, setting up the audio board, and breaking the set down for the day. He reports to Jewel, the studio floor manager who in turn reports to D'Andre the producer. Steve works with Beth and Jamal, the nightly news anchors, Ying, the meteorologist, Raul, the sound engineer, as well as the rest of the production crew.

Usually his days are predictable, but on this day, a breaking news story is putting the entire set in a frenzy. Steve's routine is interrupted, and he needs to think quickly. To top that off, the other production assistant is home sick. Steve is being told by Raul to do checks of the sound equipment. Ying wants him to adjust the green screen. An assistant producer says she needs him to make sure the anchors have their mics and other equipment set up. He cannot find Jewel anywhere and one of the cameras is not working.

He has never been in this type of situation before. He is not sure which task to perform first, or which role he should take on in this situation.

Discussion and Reflection Questions for Adaptability and Flexibility Case Study

- 1. What is the first step Steve should take?
- 2. What three items should Steve tackle first?
- 3. Since Jewel is not available, with whom should Steve consult?
- 4. What questions should Steve ask the person he consults?
- 5. What are some procedures that Steve could put in place to prevent these types of problems should a situation such as this arise again?
- After the breaking story and nightly news is finished, D'Andre makes changes to the nightly news procedure that would improve the team's response to breaking stories.
 These changes significantly alter Steve's routine. How should Steve handle this news?
- 7. What other ideas do you have to improve Steve's work and experience?





Lessons/Activities

- Videos
- Article links
- Class discussions

Self- Reflection and Pop-Culture Connections - Adaptability and Flexibility

Questions

- 1. What are three characteristics that would describe a person as being adaptable or flexible?
- 2. Please give an example from the resources that was particularly noteworthy to you as a positive example of being adaptable-flexible.
- 3. What are three characteristics that would describe behavior that is NOT adaptable or flexible?
- 4. Please give an example from the resources that was particularly noteworthy to you an example of NOT being adaptable-flexible.
- 5. How is adaptability-flexibility an important skill in your internship?

Video Resource Links

- https://www.youtube.com/watch?v=rlmX1yWt_SI Adaptability Explanation
- https://www.youtube.com/watch?v=IDPCPmBY4Pw Adaptability Explanation
- https://www.youtube.com/watch?v=Y1NEdFLujuw Adaptability What Not to Do
- https://www.voutube.com/watch?v=WkpUOI1C6Ag Adaptability Green Beret
- https://www.youtube.com/watch?v=3qVEvUBzqyY Adaptability Considering Others' Viewpoint

Articles and WorkNet Links

- https://www.illinoisworknet.com/DownloadPrint/Training%20Employees_Final.pdf
- https://www.illinoisworknet.com/Pages/Article.aspx?ArticleId=150
- https://www.illinoisworknet.com/Pages/Article.aspx?ArticleId=168
- https://www.ccl.org/articles/leading-effectively-articles/adaptability-1-idea-3-facts-5-tips/ https://work.chron.com/demonstrate-adaptability-job-15407.htm
- https://targetjobs.co.uk/careers-advice/skills-and-competencies/817714-adaptability-andflexibility-the-skills-that-equip-you-for-any-challenge
- https://www.careeraddict.com/demonstrate-adaptability-on-the-job
- https://www.ppensourcedworkplace.com/news/importance-of-workplace-adaptability-andflexibility

Pop-culture Connection - In children's films, part of the plot in most instances is the classically inflexible character learning to become more adaptable through the intervention of a foil. Examples include the following. Use these films, or others more-familiar to you to do a character analysis of two charactersone who adapts and becomes more flexible and one who continues to struggle with adaptability.

Babe the Pig - Farmer vs Wife, Babe vs the Cat Horton Hears a Who -- Horton vs the Kangaroo Inside Out - Joy

Moana -- Moana vs her father in Moana How to Train Your Dragon - Hiccup vs his father Bug's Life - Flik vs Atta





Your feet will never take you where your mind has never been."

- Dr. Bill Winston








Questions/Dialogue



Marcia Bolden

Marcia.Bolden@icc.edu

Dawn Koeltzow@icc.edu



Questions? Comments?

Please complete our Exit Slip



Thank You!

Optional Extension

